



Conductivity Sensor Cube

- Fully compatible with büS systems and a wide range of further analysis sensor cubes
- Resistive 2-electrode sensor
- Modular sensor cube for hot swap (exchange during operation) •
- Minimal sample water flow needed



Product variants described in the data sheet may differ from the product presentation and description.

Can be combined with





Type description

The device is a conductivity measurement sensor. It is used within the Online Analysis System Type 8905 by being plugged into a spare fluidic backplane slot.

The conductivity of water follows in general the content of dissolved substances in the water. Not only the absolute value at each moment is an indicator for the continuity of the water quality, but quick changes in the conductivity may indicate unwanted change in the water. A rising or falling value can also be used as an indicator for process feedback in specific treatment steps.

The electrical and fluidic connections are made via the connection panel of the system. The sensor cube is communicating with the system via büS, allowing fully automatic login to the online analysis system. If the sensor is plugged into the system, it automatically logs on to the büS and can be parameterised according to customer requirements.





Table of contents

1.	General technical data		
2.	Mat	terials	4
	2.1.	Chemical Resistance Chart – Bürkert resistApp	4
3.	Dim	iensions	4
4.	Pro	duct installation	5
	4.1.	Installation notes	5
5.	Pro	duct design and assembly	5
	5.1.	Product features	5
6. Ordering information			
	6.1.	Bürkert eShop – Easy ordering and quick delivery	6
	6.2.	Bürkert product filter	
	6.3.	Ordering chart	
	6.4.	Ordering chart accessories	



1. General technical data

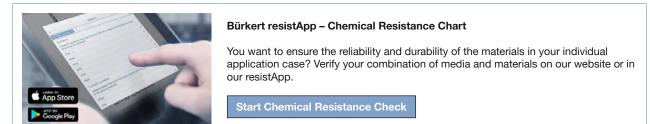
Product properties							
Material							
Please make sure the device materials are	1 5 6						
Detailed information can be found in chapter "2.1. Chemical Resistance Chart – Bürkert resistApp" on page 4.							
Housing	PPE+PS						
Lever	Zamak, painted						
Seals	EPDM						
Dimensions	Detailed information can be found in chapter "3. Dimensions" on page 4.						
Conductivity sensor	Graphite 2-electrode system, C=1						
Temperature sensor	Pt1000 Class B, contact with the water sample						
Compatibility	With Online Analysis System Type 8905 (the electrical and fluidic contact is made via backplane system.) Detailed information can be found in the data sheet of the online analysis system, see data sheet Type 8905 ▶ for more information.						
Measuring range	50 μ S/cm5000 μ S/cm (measurement up to 10 mS/cm possible at limited measurement deviation)						
Maintenance	12 months nominal, depending on the water quality						
Performance data							
Conductivity measurement							
Measurement compensation	Temperature compensated						
Measurement deviation	$\pm 2\%$ of measured value						
Linearity	±0.2% of full scale						
Repeatability	±0.2% of full scale						
Response time (t _{ao})	<5 s						
Temperature measurement	0+50 °C (+32+122 °F)						
Electrical data							
Operating voltage	24 V DC through the backplane of the system Type 8905 via büS						
Power consumption	0.8 VA						
Media data							
Fluid	Water without particles: drinking water, industrial water						
pH range	рН 4рН 9						
Sample water							
Temperature	+3+40 °C (+37+104 °F)						
Pressure	PN3						
Flow rate	>6 l/h						
Process/Port connection & communication	ition						
Process connection	Via pinch valve in the fluidic backplane of the Type 8905 Detailed information can be found in the data sheet of t the Online Analysis System, see data sheet Type 8905 ▶ for more information.						
Electrical connection	Spring contacts in the fluidic backplane of the Type 8905, which is connected to a büS System Detailed information can be found in the data sheet of t the Online Analysis System, see data sheet Type 8905 ▶ for more information.						
Data transfer							
Internal communication	Through büS (Bürkert bus, CANopen protocol)						
External communication by status LED	According to NAMUR NE 107						
Approvals and Certificates							
Standards							
Degree of protection according to IEC/	 IP65, when plugged in the fluidic backplane 						
EN 60529	IP20, as standalone product						
Directives	.,						
CE directives	The applied standards, which verify conformity with the EU Directives, can be found on the EU Type Examination Certificate and/or the EU Declaration of conformity (if applicable).						



Environment and installation				
0+40 °C (+32+104 °F)				
For empty/purged sensor cube: -10+60 °C (+14+140 °F)				
≤90%, without condensation				
Max. 2000 m				
Continuous				
Fixed				
Indoor and outdoor (Protect the device against electromagnetic interference, ultraviolet rays and, when installed outdoors, against the effects of climatic conditions)				
Category I according to UL/EN 61010-1				
Degree 2 according to UL/EN 61010-1				

2. Materials

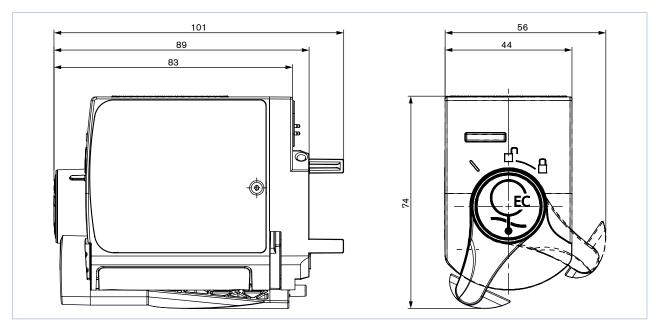
2.1. Chemical Resistance Chart – Bürkert resistApp



3. Dimensions

Note:

Dimensions in mm





Product installation 4.

4.1. Installation notes

Note:

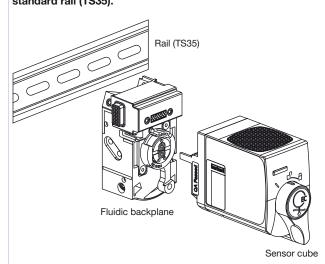
- The sensor cube is designed for use with the online analysis system, Type 8905. The sensor cube is simply plugged into the backplane in Type 8905.
- It is also possible to mount the backplane individually on a DIN rail.

See data sheet Type 8905 ▶ Online Analysis System for more information.

Installation examples

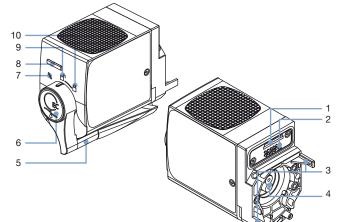
Product mounted in a housing for the Online analysis system Product without housing mounted of the backplane on Type 8905. standard rail (TS35). • Conductivity sensor cube Type MS03 Housing Type 8905 with display Type ME21 and controller • Rail (TS35) Type ME25





Product design and assembly 5.

5.1. Product features



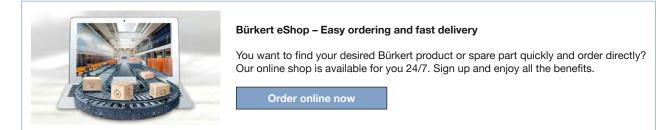
Product without housing

No.	Element						
1	Slot micro-SIM card (for configuration data)						
2	Electrical interface						
3	Guide pins						
4	Fluid connections						
5	Lever to:						
	 lock / unlock the product 						
	 carry out maintenance operations 						
6	Push button for unlocking						
7	Maintenance position						
8	Sensor cube Status LED						
9	Unlocked position						
10	Locked position						



6. Ordering information

6.1. Bürkert eShop - Easy ordering and quick delivery



6.2. Bürkert product filter

Process Connection		Pressure / Sealing	Bürkert product filter – Get quickly to the right product
Accessed Them	Alexand then		You want to select products comfortably based on your technical requirements? Use the Bürkert product filter and find suitable articles for your application quickly and
Hinnial pressure nen	Nominal processes max	Nominal pressure mab (gas) 2.5 2.5 10	easily. Try out our product filter

6.3. Ordering chart

Note:

The conductivity sensor cube must be operated within a system.

Please refer to the order information for Online Analysis System Type 8905, see **data sheet Type 8905** • or contact your Bürkert representative.

Description		
Conductivity sensor cube	567626 🐖	

6.4. Ordering chart accessories

lescription		
Calibration solution, 50 ml, 5 mS/cm (+25 °C)	807199 🛒	

Bürkert – Close to You

For up-to-date addresses please visit us at www.burkert.com



Credits, © and concept: Christian Bürkert GmbH & Co. KG | Photographs: Marc Eggimann Fotografie - 4051 Basel | Scanner GmbH - Werbeagentur Künzelsau - 74653 Künzelsau